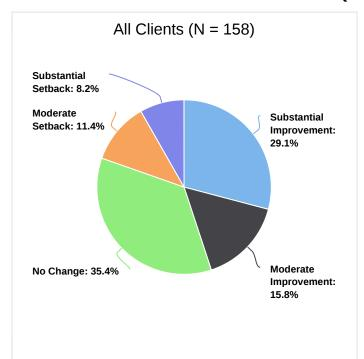
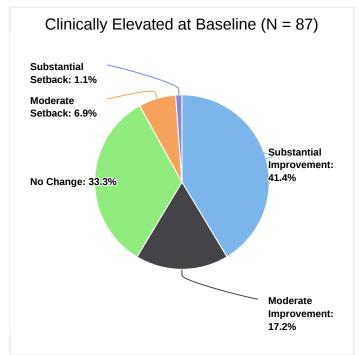
## Child Behavior Checklist (CBCL; Externalizing) for JRI



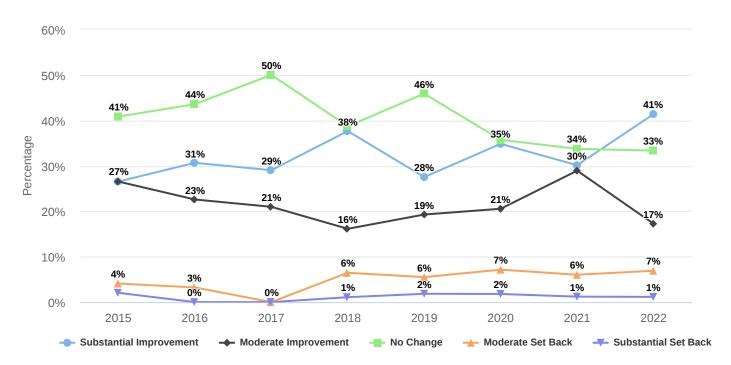


	Group Size	Mean LOS (Days)	Mean Score at Baseline		
Substantial Improvement	46	407.91	68.39		
Moderate Improvement	25	355.24	65.76		
No Substantial Change	56	423.34	63.68		
Moderate Set Back	18	356.11	61.78		
Substantial Set Back	13	471.92	56.31		

	Group Size	Mean LOS (Days)	Mean Score at Baseline		
Substantial Improvement	36	432.28	71.69		
Moderate Improvement	15	361.87	71.4		
No Substantial Change	29	366.55	71.31		
Moderate Set Back	6	388.17	72.5		
Substantial Set Back	1	279	68		

Discharge Reason: Clinically Elevated Clients										
	Dec. LOC			Person Terminated	Person Refused	Invol. Discharge	Person Died	Person Moved	Did Not Return	Insurance Change
Subs. Improve.	18	0	15	3	0	0	0	0	0	0
Mod. Improve.	6	2	6	0	0	0	0	0	1	0
No Change	13	4	8	4	0	0	0	0	0	0
Mod. Set Back	0	5	1	0	0	0	0	0	0	0
Subs. Set Back	0	1	0	0	0	0	0	0	0	0

## CBCL Externalizing for JRI in Each Change Group Over Time



Race + Ethnicity: Clinically Elevated Clients										
	White	Black or African American	Biracial	Asian	American Indian or Alaskan Native	Native Hawaiian or Pacific Islander	Race N/A	Hispanic or Latinx	Not Hispanic or Latinx	Ethnicity N/A
Substantial Improvement	15 (41.67%)	5 (13.89%)	7 (19.44%)	0 (0%)	1 (2.78%)	0 (0%)	8 (22.22%)	4 (11.11%)	24 (66.67%)	8 (22.22%)
Moderate Improvement	5 (33.33%)	2 (13.33%)	3 (20%)	0 (0%)	0 (0%)	0 (0%)	5 (33.33%)	3 (20%)	7 (46.67%)	5 (33.33%)
No Change	13 (44.83%)	2 (6.9%)	4 (13.79%)	0 (0%)	0 (0%)	0 (0%)	10 (34.48%)	5 (17.24%)	14 (48.28%)	10 (34.48%)
Moderate Set Back	2 (33.33%)	0 (0%)	1 (16.67%)	0 (0%)	1 (16.67%)	0 (0%)	2 (33.33%)	1 (16.67%)	3 (50%)	2 (33.33%)
Substantial Set Back	1 (100%)	0 (0%)	0 (0%)	0 (0%)	0 (0%)	0 (0%)	0 (0%)	0 (0%)	1 (100%)	0 (0%)